MARSTRAND CAFE SET



ASSEMBLY INSTRUCTIONS

PARTS Check that you've received all parts listed below.

BOX: 1/1 552598

A x 1PC	B x 1PC
	Hardware

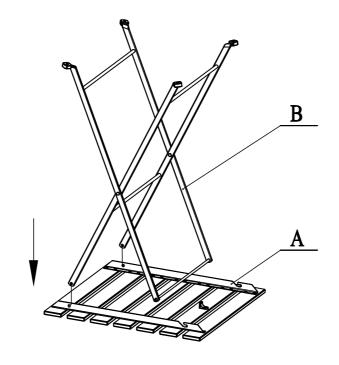
HARDWARE Check that you've received all hardware listed below.

Hardware List

No.	OUTLOOK	DESC	QTY
1		M6x20 mm	2
2		Ø16x5 mm	2
3		Ø16x3 mm	2
4		M6 mm	2
5			1
6		♦ 4 mm	1

STEP 1





STEP 2

1 x 2

2 x 2

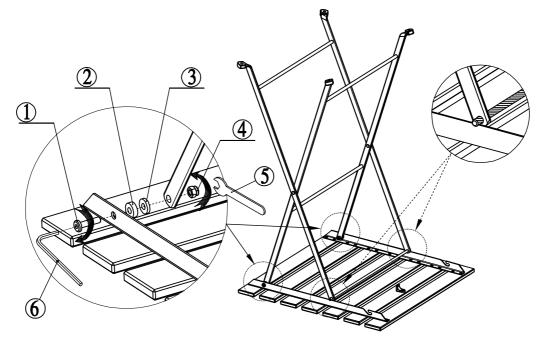
3 x 2

4 x 2



x 1 6 x 1




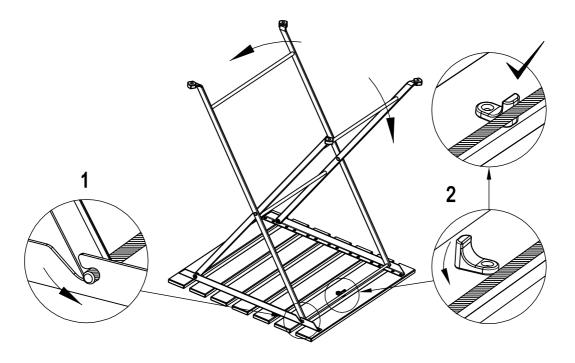


IMPORTANT NOTE:

Do not tighten all screws/bolts until all completely assembled. Thank you.

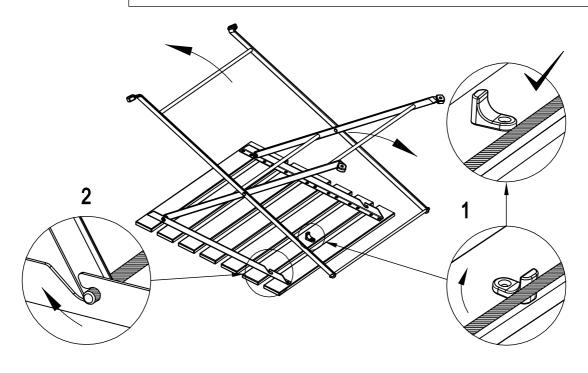
STEP 3





STEP 4

FOLD THE PRODUCT



IMPORTANT NOTE:

Do not tighten all screws/bolts until all completely assembled. Thank you.

